

Equipment for the Foodservice Industry

value + quality + service

Worktable with Leg Braces



Worktable with Leg Braces

Features

Features:

- Heavy duty, 18 gauge, Type 430 stainless steel top provides long life
- Top is TIG welded
- Entire top surface is machine polished to a satin finish
- Reinforced to exceed industry standards
- Galvanized hat channels are secured to top by structural adhesive and weld studs
- Gussets welded to support hat sections
- Hemmed edges provide strength and safety
- Simple assembly
- Shipped unassembled for reduced cost and

space

- Galvanized legs and leg braces when you do not want or are unable to use an under-shelf for stability
- Die cast reinforced leg sockets for stability
- Legs are 1 5/8" diameter
- Adjustable ABS bullet feet to accommodate uneven flooring
- 84" and above have 6 legs
- Specifications subject to change without notice.

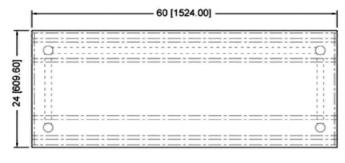





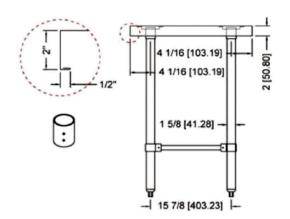


Worktable with Leg Braces









24" WORKTABLES WITH LEG BRACES NO UNDER-SHELF

Product #	Width –	Shipping Dimensions			Weight
		L"	W"	H"	(lbs)
TLB2436	36	38	26	3	38
TLB2448	48	50	26	3	44
TLB2460	60	62	26	3	51
TLB2472	72	74	26	3	57
TLB2484	84	86	26	3	72
TLB2496	96	98	26	3	78

30" WORKTABLES WITH LEG BRACES NO UNDER-SHELF

Product #	Width —	Shipping Dimensions			Weight
		L"	W"	H"	(lbs)
TLB3036	36	38	32	3	45
TLB3048	48	50	32	3	49
TLB3060	60	62	32	3	58
TLB3072	72	74	32	3	60
TLB3084	84	86	32	3	75
TLB3096	96	98	32	3	85

