

Project		
AIA #	SIS #	
Item #	Quantity	C.S.I. Section 114000



RPW1S Single Wide Retarder/Proofer







SPECIFIER STATEMENT

The retarder/proofer shall be of stainless steel construction, manufactured in the United States by Baxter Mfg. The unit footprint shall be no wider than 42.0" and have two height options to meet the needs of the site and the project. Built using modular panel construction with cam lock attachment, the retarder/proofer shall incorporate foam insulation and gaskets to form a strong, energy efficient enclosure. Nonmetallic interior bumpers shall protect the interior on all sides.

The retarder/proofer shall include eye level, digital controls in the door, and a patented air flow system. No ramp is required for this unit. The controls will independently set temperature and humidity for precise proofing and retarding control. Four individual count-down timers for products with different time requirements shall be provided. The air flow system will include an internally mounted humidifier. No flush cleaning is required. The unit will typically be configured to utilize a remote refrigeration system using R448A refrigerant. Refrigerant type must be specified at time of order. Required evaporator(s) will be supplied with the retarder/proofer. The retarder/proofer door shall be field reversible.

The retarder/proofer will bear the following agency approvals: UL for safety and sanitation for the U.S. and Canada.

STANDARD FEATURES

- + Patented air flow system
- + Easy access heat and humidity system
 - · Internally mounted
 - · No flushing required
- + Eye-level digital control panel
 - Set heat/humidity system
 - Set retarding temperature
 - Four independent timers
- + Stainless steel interior and exterior
- + Modular panel construction with cam lock attachment
- + Field assembled shipped knocked down
- + 99.5" overall height to match rack oven
- Programmable 24-hour timer for one or seven day cycle
- + Configured for remote R448A refrigeration
- Open floor no ramp required
- Field reversible door

OPTIONS & ACCESSORIES

- ☐ Low profile, 94" overall height
- ☐ Stainless steel floor no ramp required
- ☐ Self-contained R448A refrigeration 40.5"D & 60.5"D only
- ☐ Configured for remote R407A refrigeration
- ☐ Interior light
- Prison package
- ☐ Upper side trim 1 or 2 sides

MODEL CONFIGURATIONS

☐ 40.5"D

· One Single End, Two Single Side, or One Double Side Load Racks

□ 60.5"D

· Two Single End, Three Single Side, or One Double Side Load Racks

□ 80.5"D

· Three Single End, Four Single Side, or Two Double Side Load Racks

□ 100.5"D

· Four Single End, Five Single Side, or Two Double Side Load Racks

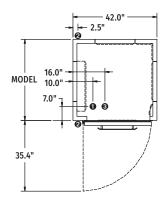
☐ 120.5"D

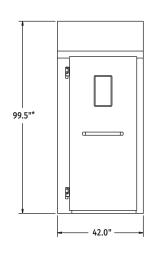
· Five Single End, Six Single Side, or Three Double Side Load Racks

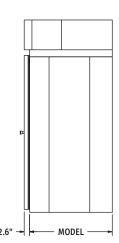
Approved by	Date	Approved by	Date



RPW1S Single Wide Retarder/Proofer







Maximum Rack Height: 74" (188cm) Door May Be Hinged Left or Right on Site

PHYSICAL DATA	MODEL 40.5"D	MODEL 60.5"D	MODEL 80.5"D	MODEL 100.5" D	MODEL 120.5"D
Interior Dimensions	37.8"D x 32.6"W x 74.5"H	57.8"D x 32.6"W x 74.5" H	77.8"D x 32.6"W x 74.5"H	97.8"D x 32.6"W x 74.5"H	117.8"D x 32.6"W x 74.5"H
Exterior Dimensions	43.4"D x 42.0"W	63.3"D x 42.0"W	83.3"D x 42.0"W	103.3"D x 42.0"W	123.3"D x 42.0"W
Net Door Opening Height	74.5"	74.5"	74.5"	74.5"	74.5"
Net Door Opening Width	31.0"	31.0"	31.0"	31.0"	31.0"
Power Input with Neutral ②	208-240V/60/1/18-21A or 208-240V/60/3/18-21A	208-240V/60/1/18-21A or 208-240V/60/3/18-21A	208-240V/60/1/37-41A or 208-240V/60/3/32-36A	208-240V/60/1/37-41A or 208-240V/60/3/32-36A	208-240V/60/1/37-41A or 208-240V/60/3/32-36A
Heat Wattage (KW)	3.3-4.4	3.3-4.4	6.6-8.8	6.6-8.8	6.6-8.8
Water Flow Rate (GPM)	0.5	0.5	1.0	1.0	1.0
Maximum Water Usage (GPH)	1.0	1.0	2.0	2.0	2.0
Remote Refrigeration (Standard) 3	1 evaporator supplied 4,250 BTU/hr. min. remote condenser required	1 evaporator supplied 4,250 BTU/hr. min. remote condenser required	2 evaporators supplied 6,000 BTU/hr. min. remote condenser required	2 evaporators supplied 6,000 BTU/hr. min. remote condenser required	2 evaporators supplied 6,000 BTU/hr. min. remote condenser required
Refrigeration Supplied (Optional)	4,250 BTU Condenser	4,250 BTU Condenser	N/A	N/A	N/A

UTILITIES & NOTES

- **1 Water:** ½" FNPT cold water 30-80 psi at 85" (215.9 cm) AFF. Maximum water usage varies by depth. See chart above for specific information. Note: Water supply must have the proper hardness, pH & chloride concentration. Consult your local water company and/or water conditioner dealer before installation.
 - Recommended water hardness range: 2-4 grains per gallon.
 - Recommended pH range: 7.0-8.0.
 - · Acceptable range for chloride concentration: 0-30 ppm.
- 2 Drain: 1/2" FNPT, front or rear drain at 5" (12.7 cm) AFF. Route to airgap drain.
- 3 Power: Provide connection(s) at 85" (215.9 cm) AFF. See chart above for specific information.
 - Neutral wire circuitry needed to provide 110-120V for control components. A separate line may be run or a transformer will be required if 110-120V is not available.
- 1 Refrigeration: Requirements shown are based on use of frozen product, an ambient temperature of 90°F and a minimum of 2 hours

to attain retarding temps from proofing temps. Consult factory for additional refrigeration requirements if faster times are needed or if fresh products are used.

INSTALLATION

Floor should be level within $\frac{1}{6}$ " per foot for proper installation. Slope should not exceed 3/4" in all directions under the unit. Proofers without the floor option must be installed on a corrosion resistant and cleanable surface.

G Shipping: Contact factory for shipping information.

- Important: Do not route utilities (wiring, plumbing, etc.) in or under the non-combustible floor beneath the proofer.
 - A minimum of 1" airgap between proofer and oven recommended to ensure proper proofer operation.
 - 10' ceiling height is recommended for airflow around condenser and service access.
 - For proper operation, maximum temperature around condensing unit on the ceiling should not exceed 100°F.

As continued product improvement is a policy of Baxter, specifications are subject to change without notice.



^{*94.0&}quot; height if low profile front trim is ordered.